

CHINMAYA VIDYALAYA, B.S.CITY SECTOR – 5, B.S.CITY, JHARKHAND

USER MANUAL

OF

ONLINE EXAMINATION SYSTEM (OES) – FOR STUDENTS

User Manual for Online Examination System

step by step guide on how to use OES -

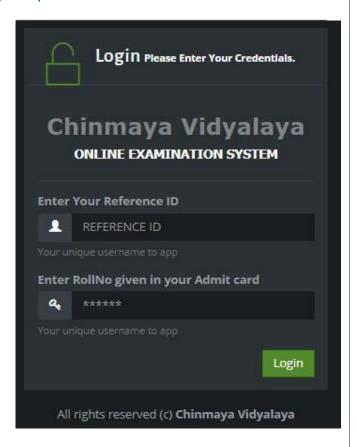
For Online Admission Test, please use MOZILLA FIREFOX browser only, do not use any other browser like Google Chrome, Microsoft edge, etc.

1. LOGIN

Open

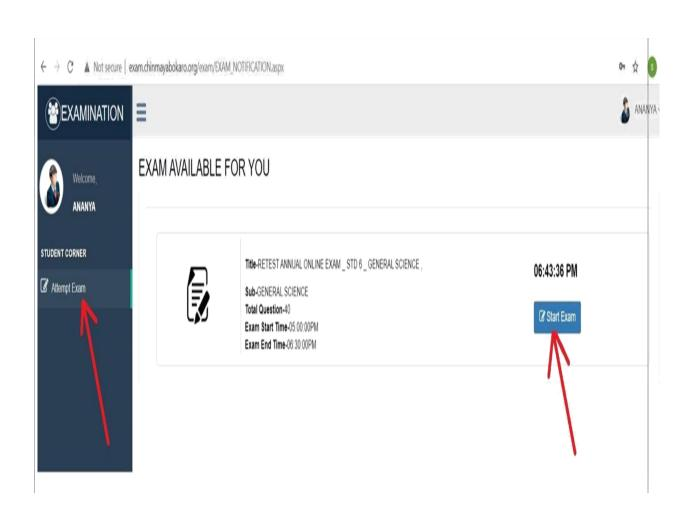
http://exam.chinmayabokaro.org/admexam/login.aspx

in a Mozilla Firefox browser.

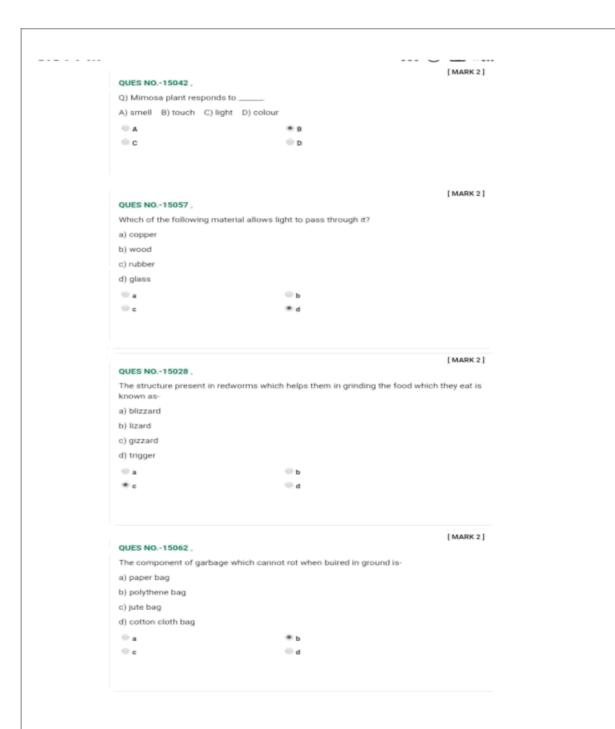


Enter the **Reference ID** and **Roll no** given in your admit card.

Click on Login.



- ☐ Click on **Attempt Exam**, and then click on **"Start Exam" only at the scheduled start time.**
- You will get all the question.
- ☐ Be careful before you mark the answer as the option selected once cannot be deselected.
- $\hfill\square$ However, you may change your marked answer before final submission.



Once you complete the exam Click on **"SUBMIT"** button to submit your exam . You will get this screen.





exam.chinmayabokaro.org



ONLINE EXAM CHINMAYA VIDYALAYA

ANNUAL ONLINE EXAM _ STD 1 _ EVS



Thank You! Exam Submitted Succesfully....

